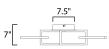


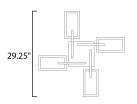




PRODUCT DESCRIPTION

Chain links of Satin Nickel are illuminated internally by encased LED light. The suspending frames are adjustable to create different expansions of the linear pendants and flush mounts. A coordinating wall sconce completes this streamlined contemporary collection.





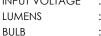
MEASUREMENTS DIMENSION

CANOPY HANGING WEIGHT

LAMPING

CRI

Contemporary Lighting™



BULB INCLUDED DIMMABLE

: 7.128 lb

INPUT VOLTAGE : 120V : 3,430 Rated (2,380 Del.)

: (Integrated) : Triac CL :90+ CRI COLOR_TEMP : 3000K

: 29.25" L x 29.25" W x 7" H : 7.5" W x 1.75" H x 7.5" L

: 8 x 49W LED PCB Integrated , 49W Total

FINISHES OPTION

Satin Nickel (SN)

MATERIAL Steel, Aluminum

RATINGS cETLus Dry Location



ADDITIONAL

RATED LIFE 25000 Hours **OPERATING TEMPERATURE:** -20°C (-4°F), 40°C (104°F)

Always consult a qualified electrician before installing any lighting product.



WESTERN DISTRIBUTION CENTER (HEADQUARTER) 253 NORTH VINELAND AVE I CITY OF INDUSTRY, CA 91746

EASTERN DISTRIBUTION CENTER 101 GARDNER PARK | PEACHTREE CITY, GA 30269

P. 626.956.4200 | F. 626.956.4225 | maximlighting.com