


PRODUCT NAME: Cilandro LED 2-Light Wall Mount

ITEM NUMBER: E63107

Please consult your electrician for hanging fixture and wiring.

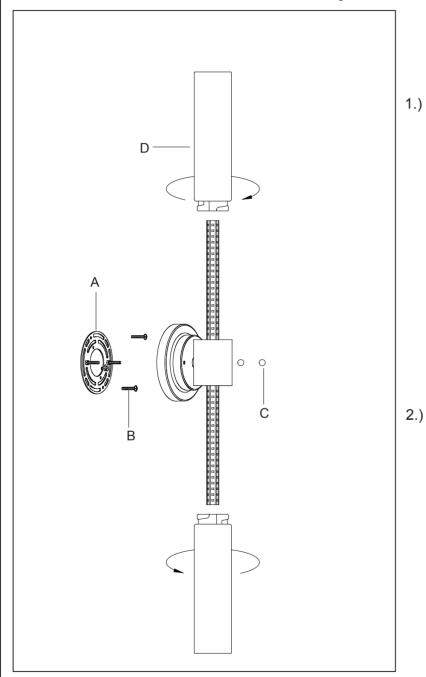


Bulb (included): 12xLED 2W

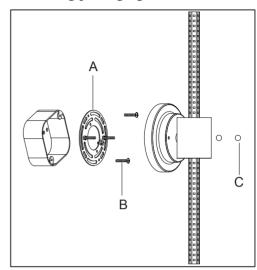
IMPORTANT: Turn off the power at the main fuse or circuit breaker box before starting installation



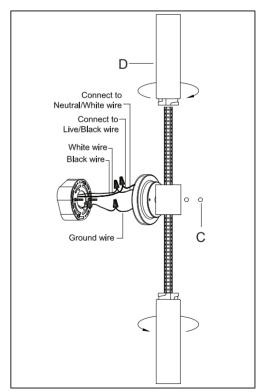
Locate all hardware & components before discarding packaging



Cleaning & Care: Clean with soft cloth and a mild detergent. Do not use abrasive cleaner.



Step1:Remove mounting bracket from fixture and install to electrical box.



Step2:Wire fixture to wires in outlet box. Copper wire is for Ground. Attach canopy to mounting bracket and tighten with ball nuts.